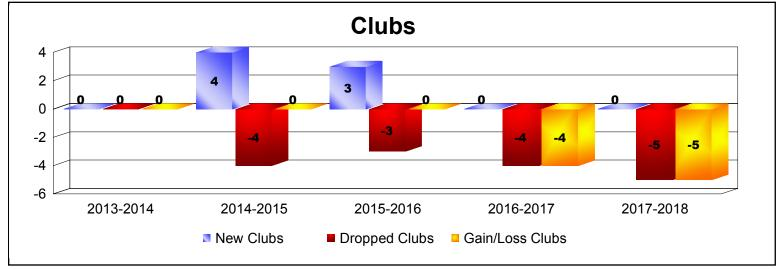
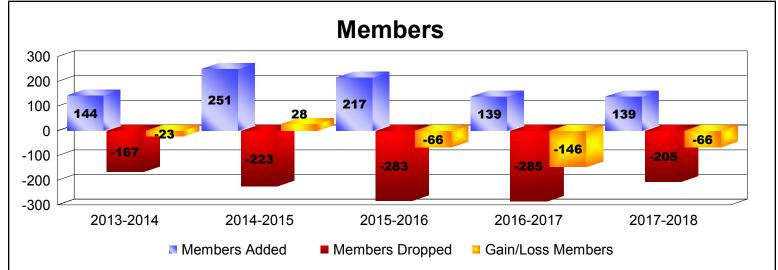
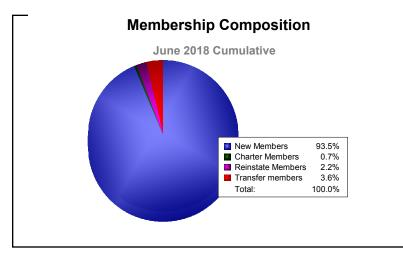
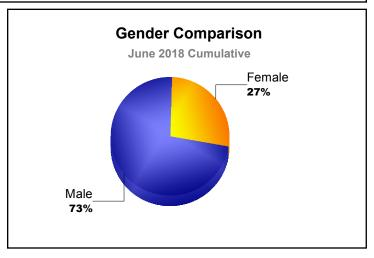
District 2 E1 As of June 2018 Cumulative

Year	New Clubs	Dropped Clubs	Gain/ Loss Clubs	New Members	Charter Members	Reinstate Members	Transfer Members	Total Member Added	Total Members Dropped	Gain/ Loss Members
2013-2014	0	0	0	129	0	9	6	144	-167	-23
2014-2015	4	-4	0	149	95	2	5	251	-223	28
2015-2016	3	-3	0	135	66	9	7	217	-283	-66
2016-2017	0	-4	-4	117	1	19	2	139	-285	-146
2017-2018	0	-5	-5	130	1	3	5	139	-205	-66
Average	1	-3	-2	132	33	8	5	178	-233	-55









MBR0065 Page 1 of 1 8/27/2018 9:20:48AM